# Student Mobility in Saint Louis: Technical Brief

## Saint Louis Research-Practice Collaborative

Summer Jing and Saras Chung, PhD, MSW

2022 - 12 - 19

## **Overview**

The purpose of this brief is to report all initial quantitative findings from building-level student mobility data in St. Louis City and its surrounding counties (St. Louis County, St. Charles, Jefferson, and Franklin Counties), and three other Missouri metropolitan areas: Kansas City, Springfield, and Columbia. The Saint Louis Research Practice Collaborative (SRPC) conducted this preliminary work as part of a larger, ongoing project to better understand the systematic causes and effects of student mobility in the city. Further research will include de-identified student-level data, which will give greater nuance and applicability to individual student movement and comparisons across non-Missouri schools.

## Methods

To understand the nature of student mobility patterns in St. Louis, the SRPC evaluated yearly buildinglevel data from the Missouri Department of Elementary and Secondary Education (MODESE). DESE has reported student mobility information from the 2009-2010 school year to the most recent reported school year of 2021-2022<sup>1</sup>. Preliminary analysis centers around data from 2019, the last year before COVID-19, as its long term effects are not yet fully understood. When looking at longitudinal trends for mobility data from 2010-2022, we can conclude that elevated student mobility rates have been par for the course for St. Louis City for quite some time; while transfer rates do decline sharply during the pandemic, it is still an ongoing issue which will likely return as schools increasingly return to in-person instruction.

Only approximately half of US states track student turnover, and even fewer track or report building-level data. Because of the variation across legislatures in collecting, cleaning, and reporting data, we centered our preliminary analysis on information provided by MODESE. This is because, given the variance in fall count cutoff dates, definitions and timelines of transferring into and out of a school, and unclear rules to address duplicate counting, it was easier to compare within MODESE's purview, as it is an internally consistent dataset with known rules, even if not directly applicable or comparable to other states.

Enrollment, mobility, and school directory data was downloaded from the MODESE website, and transfer instance rates were obtained through an informal data request. Variable definitions for mobility, which are documented below, were confirmed with DESE as documentation is not currently publicly available.

The DESE 2022 school directory was used to determine which schools fall within city or county lines. Schools were first filtered by the reported county or city within DESE; this appears to be a self-reported metric. Afterwards, for cities, schools in suburbs outside of city limits were manually removed. The most recent school directory includes schools which have closed prior to 2022. Therefore, it is an adequate working directory of all Missouri schools.

Because of FERPA, small numbers of students run the risk of being easily identifiable and are subject to suppression. In other states, suppression, often reporting a range instead of exact values, appears to be relatively common. However, there does not appear to be any suppression in transfer and mobility data; sometimes, only one (1) transfer was reported for a school. Some schools had NULL transfer data. Because there was no indication of suppression, NULL was assumed to be a value of zero in order to perform calculations uniformly across the dataset. At most, given the extreme infrequency of this designation, this may result in a slight underestimate of true MO mobility rates.

Finally, some schools were removed by nature of their specialization. For example, in St. Louis, the juvenile detention center, the inpatient center at the hospital, and schools for the disabled were removed. This is because, given their specialized student groups, mobility is likely to be governed by factors not within the purview of the existing study.<sup>2</sup> A full list of schools included in each geographic region can be found in the appendix below.

 $<sup>^{1}</sup>$ Henceforth, school years will be referred to by the year in which it ends; e.g., the 2021-2022 school year will be referred to as "2022" data.

 $<sup>^2\</sup>mathrm{We}$  acknowledge that these populations are likely to be particularly mobile and vulnerable.

Preliminary analysis within a school year was performed using bivariate ordinary least square means regression analysis, without removing any notable statistical outliers. This was done to understand the general nature of the relationship between pairwise variables, and not to find an explanatory set of variables to explain student mobility behaviors.

Further research on student-level data, and qualitative factors for student transfer decision-making, is needed to refine the model and understand variable interactions more precisely in future publications.

## Definitions

#### Transfers

Number of students at a school which have experienced some form of mobility (transferring into or out of the school) during that year.<sup>3</sup>

### Fall Enrollment

Number of students enrolled at a school by the fall count date (in MO, the last Wednesday in September).

### **Additional Enrollment**

Number of students who have transferred into a school after the fall count date.

## DESE Mobility Rate / School Building Mobility Rate

Transfers / (Fall Enrollment + Additional Enrollment)

### Attendance Rate

The proportion of all enrolled students who attend school at least 90% of the time.

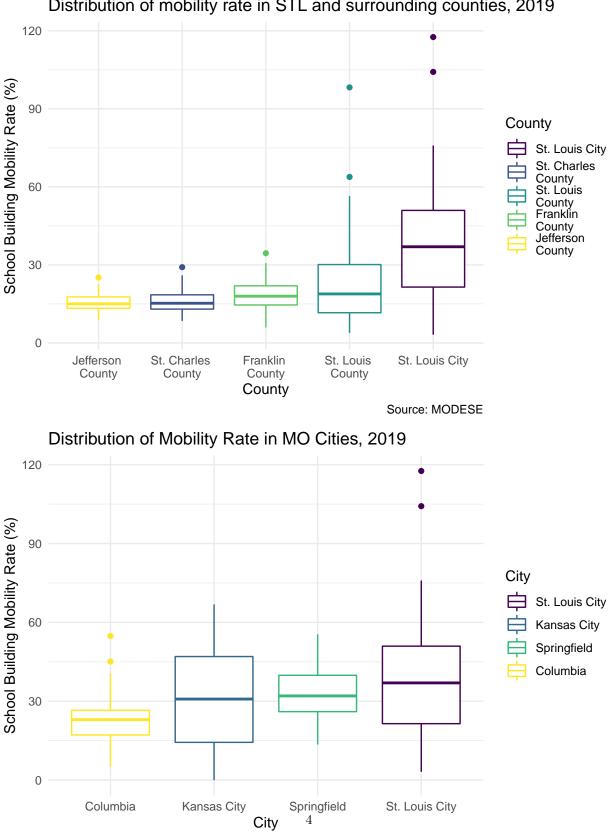
### **Teacher Experience**

The average years of experience of all teachers within a school.

 $<sup>^{3}</sup>$ When a student transfers into a school, a new record is created, even if they previously transferred out of the same school. Thus, there is a possibility of some double-counting.

## Results

## Mobility Rates, 2019



Distribution of mobility rate in STL and surrounding counties, 2019

Source: MODESE

Variable	Ν	Mean	Median	Min	25th Percentile	75th Percentile	Max
source: St. Louis City mobility source: Kansas City mobility source: St. Charles County	100 71	38.019 31.587	36.971 30.825	3.175 0	21.467 14.352	50.947 46.999	117.593 66.826
mobility	74	15.82	15.25	8.47	12.999	18.493	29.116
source: St. Louis County mobility source: Franklin County	242	21.995	18.832	3.846	11.606	30.125	98.248
mobility	37	18.328	17.961	5.932	14.588	21.956	34.507
source: Jefferson County mobility source: Springfield	57	15.508	15.021	8.822	13.312	17.711	25.132
mobility source: Columbia	50	32.936	32.02	13.539	26.033	39.866	55.474
mobility	32	23.473	22.99	5.128	17.163	26.533	54.787

Table 1: Summary of St. Louis, Surrounding Counties, and Major MO Cities, 2019

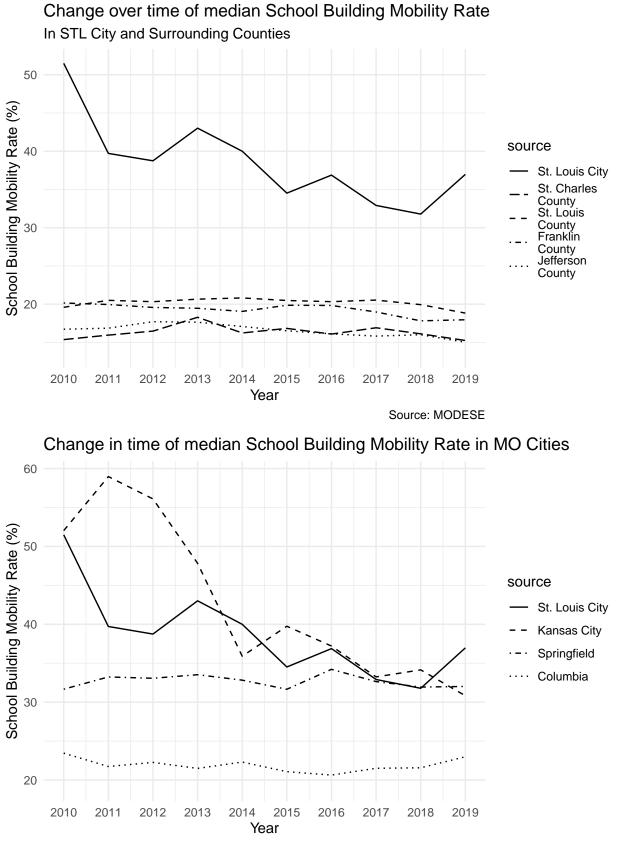
In 2019, STL City schools had a median transfer rate of 37%. This means that for half of all city schools, more than a third of the total enrolled students experienced some mobility in that school year.

	Dependent variable:
	St. Louis City
Kansas City	$-6.432^{***}$
	(2.084)
St. Charles County	$-22.199^{***}$
	(2.059)
St. Louis County	$-16.024^{***}$
	(1.596)
Franklin County	$-19.691^{***}$
	(2.584)
Jefferson County	$-22.511^{***}$
	(2.229)
Springfield	$-5.083^{**}$
	(2.326)
Columbia	$-14.546^{***}$
	(2.727)
Constant	38.019***
	(1.343)
Observations	663
$\mathbb{R}^2$	0.246
Adjusted $\mathbb{R}^2$	0.238
Residual Std. Error	$13.429 \ (df = 655)$
F Statistic	$30.459^{***}$ (df = 7; 655)
Note:	*p<0.1; **p<0.05; ***p<0.01

Table 2: Significance of Variance in Mobility Rates across Areas, Compared to St. Louis City

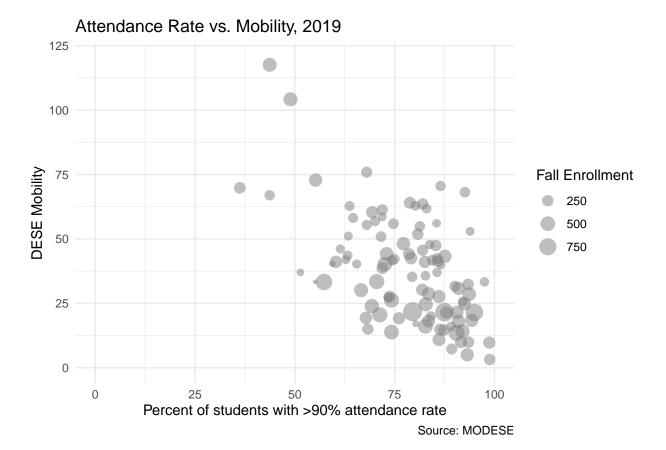
Table 2 displays the statistical significance of variance in mobility rates as a function of place in 2019. For all surrounding counties and selected cities, the difference is statistically significant (p < 0.05 or lower). Thus, despite the overlap in ranges for student mobility rates across comparable MO counties and cities, St. Louis City has an unusually high mobility rate, indicating that some factors in the city differ from elsewhere in the state.

## Mobility Rates, Longitudinal



Source: MODESE

St. Louis City and Kansas City show visible decline in mobility rates between 2010 and 2019. Because it is possible that the effects of COVID-19 had some effect on mobility, further research is required to understand the change in mobility rates beyond 2019.



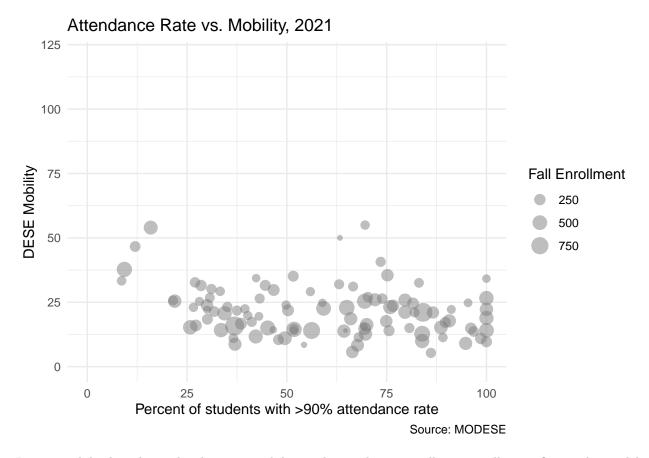
## Attendance, 2019

Table 3: Relationship	between	Mobility	and	Attendance,	2019

	Dependent variable:
	Mobility
Attendance	$-0.871^{***}$
	(0.133)
Constant	105.993***
	(10.502)
Observations	100
$\mathbb{R}^2$	0.305
Adjusted $\mathbb{R}^2$	0.298
Residual Std. Error	$17.237 \ (df = 98)$
F Statistic	$43.050^{***}$ (df = 1; 98)
Note:	*p<0.1; **p<0.05; ***p<0.01

In 2019, there is some correlation between attendance rates of students and mobility rate in a school. Of course, mobility is not a one-dimensional problem, and a single variable cannot explain the majority of the variance. However, these numbers suggest that there is some non-zero relationship between attendance and mobility rate on the building level.

#### Attendance, 2021

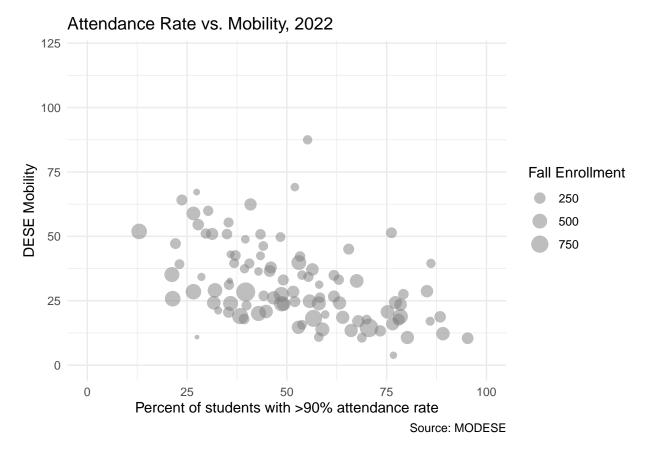


In 2021, while the relationship between mobility and attendance is still statistically significant, the model explains much less of the variance compared to 2019 ( $\mathbb{R}^2$  is much lower). This is likely because COVID-19 has affected not only both attendance rates and attendance criteria at schools, but also mobility rates between schools. It is possible that COVID-19 mechanisms have affected both variables in similar ways; it may take years to understand the comparative effects of COVID-19 on student mobility.

	Dependent variable:
	Mobility
Attendance	$-0.105^{***}$
	(0.038)
Constant	27.873***
	(2.435)
Observations	103
$\mathbb{R}^2$	0.070
Adjusted $\mathbb{R}^2$	0.061
Residual Std. Error	$9.478 \; (df = 101)$
F Statistic	$7.592^{***}$ (df = 1; 101
Note:	*p<0.1; **p<0.05; ***p<

Table 4: Relationship between Mobility and Attendance, 2021

## Attendance, 2022

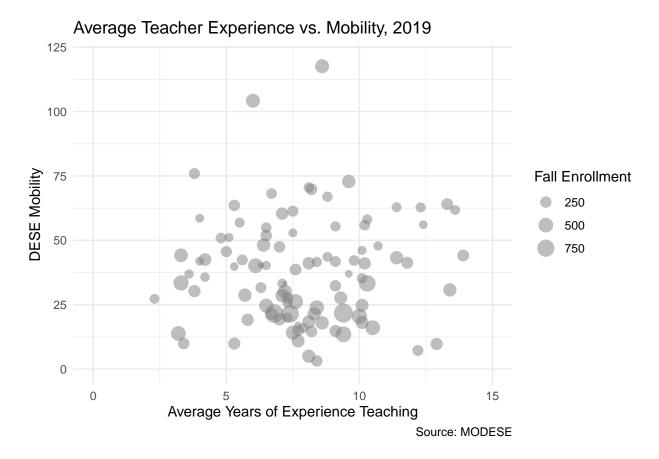


In 2022, the relationship between attendance and mobility appears more similar to pre-pandemic levels; the association is stronger and remains statistically significant. Thus, it is possible that the effects of COVID-19 only caused a temporary decline in mobility rates; further investigation is necessary to draw firm conclusions.

	*
	Dependent variable:
	Mobility
Attendance	$-0.398^{***}$
	(0.075)
Constant	52.169***
	(4.096)
Observations	98
$\mathbb{R}^2$	0.226
Adjusted $\mathbb{R}^2$	0.218
Residual Std. Error	$13.852 \ (df = 96)$
F Statistic	$28.094^{***}$ (df = 1; 96)
Note:	*p<0.1; **p<0.05; ***p<0.01

Table 5: Relationship between Mobility and Attendance, 2022

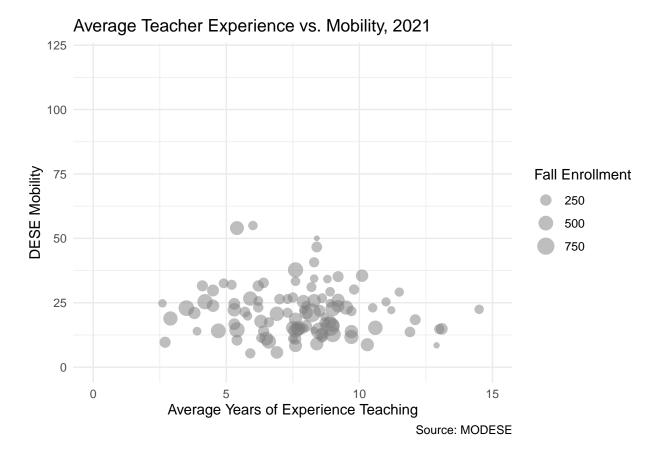
## Teacher Experience, 2019



	Dependent variable:
	Mobility
Average Teacher Experience	0.238
	(0.804)
Constant	$36.155^{***}$
	(6.627)
Observations	100
$\mathbb{R}^2$	0.001
Adjusted $\mathbb{R}^2$	-0.009
Residual Std. Error	$20.670 \; (df = 98)$
F Statistic	0.088  (df = 1; 98)
Note:	*p<0.1; **p<0.05; ***p<

Table 6: Relationship between Mobility and Teacher Experience, 2019

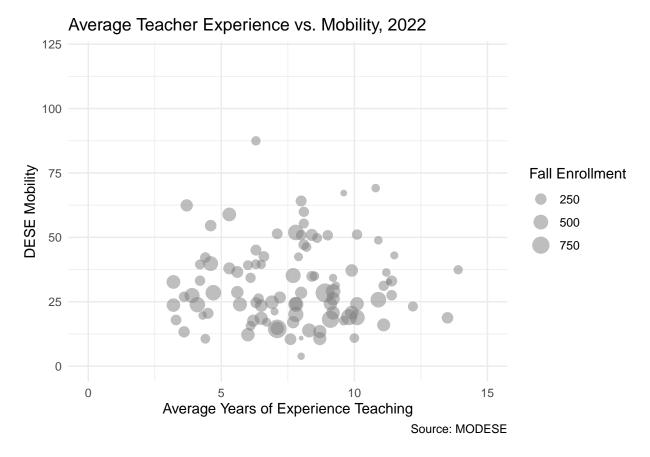
## Teacher Experience, 2021



	Dependent variable:
	Mobility
Average Teacher Experience	-0.343
	(0.420)
Constant	24.322***
	(3.384)
Observations	103
$\mathbb{R}^2$	0.007
Adjusted $\mathbb{R}^2$	-0.003
Residual Std. Error	$9.796 \ (df = 101)$
F Statistic	$0.665 \ (df = 1; 101)$
Note:	*p<0.1; **p<0.05; ***p<0

Table 7: Relationship between Mobility and Teacher Experience, 2019

## Teacher Experience, 2022



In 2019, 2021, and 2022, there is no statistically significant relationship between average years of teacher experience and student mobility rates (p > 0.05,  $R^2 < 0.05$ ). This could be for several reasons. First, teacher experience simply may not correlate with student transfer decisions. Alternatively, teaching quality and teacher experience may not be as closely linked as is traditionally thought. Finally, it is possible there

	Dependent variable:
	Mobility
Average Teacher Experience	0.106
	(0.660)
Constant	30.954***
	(5.291)
Observations	98
$\mathbb{R}^2$	0.0003
Adjusted $\mathbb{R}^2$	-0.010
Residual Std. Error	$15.747 \ (df = 96)$
F Statistic	0.026  (df = 1; 96)
Note:	*p<0.1; **p<0.05; ***p<0.01

Table 8: Relationship between Mobility and Teacher Experience, 2019

are confounding variables: for example, teaching experience may have different, significant effects in different grades of school. Future qualitative data will inform the analysis of the true relationship between teacher experience and mobility.

## Conclusion

This work is in the beginning stages of a long, robust study of student enrollment patterns, its causes, and effects. While bivariate analysis can provide initial understandings of pairwise relationships between variables, multivariate regression would allow variables to be controlled to illuminate possible trends and associations within more statistically similar schools. For example, magnet and specialized arts schools will likely behave differently than neighborhood schools. Further analysis is needed to understand whether variables are linked and amplify their effects on mobility.

Currently, the SRPC has access to building-level data on student movement trends. Unfortunately, this does pose some limitations to the preliminary analysis: since students are not tracked, particularly mobile students may be double-counted in figures. The SRPC is in the process of obtaining de-identified student-level longitudinal data to better understand the dynamics of movement in city schools and determine whether these elevated mobility levels are due to and a result of unique factors for this city. Student mobility definitions vary widely across states, and the problem is conceptualized differently. As such, availability of comparison data was extremely limited. Future research will provide greater insight into how St. Louis City's schools compare to others.

## Sources

Missouri Department of Elementary and Secondary Education. (2019). School Year Data by Building [Unpublished raw data].

Hlavac, Marek (2022). stargazer: Well-Formatted Regression and Summary Statistics Tables. R package version 5.2.3. https://CRAN.R-project.org/package=stargazer

## Appendix: Districts and Schools Included in Each Area

Please note that due to documentation discrepancies in DESE files, some duplicates may occur due to formatting differences (e.g., capitalization, extra spaces, etc.). In the analysis, districts and schools were analyzed via their numerical district and school codes, which are not subject to the same variance in formatting.

Additionally, schools which have closed between 2010 and 2022 are included in the directory, and are therefore retained for longitudinal studies.

NB: All districts named after their respective county refers to the public, non-chartered school district. For example, the St. Louis City district within St. Louis City County refers to Saint Louis Public Schools.

### St. Louis City

#### Districts

- ST. LOUIS CITY
- LIFT FOR LIFE ACADEMY
- ST. LOUIS CHARTER SCHOOL
- PREMIER CHARTER SCHOOL
- CONFLUENCE ACADEMIES
- CITY GARDEN MONTESSORI
- ST. LOUIS LANG IMMERSION SCH
- NORTH SIDE COMMUNITY SCHOOL
- KIPP ST LOUIS PUBLIC SCHOOLS
- KIPP ST LOUIS
- GATEWAY SCIENCE ACAD/ST LOUIS
- EAGLE COLLEGE PREP ENDEAVOR
- LAFAYETTE PREPARATORY ACADEMY
- HAWTHORN LEADERSHIP SCHL GIRLS
- THE BIOME
- LA SALLE CHARTER SCHOOL
- THE ARCH COMMUNITY SCHOOL
- KAIROS ACADEMIES
- THE SOULARD SCHOOL
- ATLAS PUBLIC SCHOOLS

- BIG PICTURE MIDDLE & HIGH @ NW
- MILLER CAREER ACADEMY
- GATEWAY HIGH
- CLEVELAND NJROTC ACADEMY
- CARNAHAN SCH. OF THE FUTURE

- ST. LOUIS MED/BIO SCIENCE HIGH
- COLLEGIATE SCHOOL OF MED/BIO
- TRANSPORTATION AND LAW
- THE COLLEGE PREPARATORY HIGH
- METRO HIGH
- MCKINLEY CLASS. LEADERSHIP AC.
- ROOSEVELT HIGH
- SOLDAN INTERNATIONAL STUDIES
- SUMNER HIGH
- VASHON HIGH
- CENTRAL VISUAL/PERF. ARTS HIGH
- YEATMAN-LIDDELL MIDDLE SCHOOL
- BUSCH/ACADEMIC-ATHLETIC ACAD.
- BUSCH MS CHARACTER & ATHLETICS
- CARR LANE VPA MIDDLE
- BUNCHE INTERNATIONAL STUDIES
- MCKINLEY/CLASSICAL JR. ACAD.
- FANNING MIDDLE COMMUNITY ED.
- GATEWAY MIDDLE
- LANGSTON MIDDLE
- ACAD OF ENVT SCI/MATH MIDDLE
- ACAD OF ENTRE STDY@LOUVERTURE
- LONG MIDDLE COMMUNITY ED. CTR.
- L'OUVERTURE MIDDLE
- COMPTON-DREW ILC MIDDLE
- STEVENS MIDDLE COMMUNITY ED.
- ADAMS ELEM.
- ASHLAND ELEM. AND BR.
- BRYAN HILL ELEM.
- BUDER ELEM.
- AMES VISUAL/PERF. ARTS
- CLAY ELEM.
- COLE ELEM.
- COLUMBIA ELEM. COMM. ED. CTR.
- COTE BRILLIANTE ELEM.
- DEWEY SCH.-INTERNAT'L. STUDIES
- DUNBAR AND BR.
- FARRAGUT ELEM.
- FORD-FORD BR. ELEM. COMM. ED.
- FROEBEL ELEM.
- GATEWAY ELEM.
- HAMILTON ELEM. COMMUNITY ED.
- HENRY ELEM.
- HICKEY ELEM.
- HERZOG ELEM.
- HODGEN ELEM.
- HUMBOLDT ACAD OF HIGHER LRNING
- NAHED CHAPMAN NEW AMERICAN ACA
- ACAD OF ENVT SCI/MATH ELEM
- GEORGE WASHINGTON CARVER ELEM
- JEFFERSON ELEM.
- KENNARD/CLASSICAL JR. ACAD.
- CLASSICAL JR. ACAD.
- LACLEDE ELEM.

- LEXINGTON ELEM.
- LYON AT BLOW ELEM.
- MALLINCKRODT A.B.I. ELEM.
- MANN ELEM.
- MASON ELEM.
- MERAMEC ELEM.
- ELIAS MICHAEL ELEM.
- MONROE ELEM.
- MULLANPHY BOTANICAL GARDENS
- OAK HILL ELEM.
- EARL NANCE, SR. ELEM.
- PEABODY ELEM.
- SHAW VISUAL/PERF. ARTS CTR.
- SHENANDOAH ELEM.
- SHERMAN ELEM. COMM. ED. CTR.
- SIGEL ELEM. COMM. ED. CTR.
- STIX EARLY CHILDHOOD CTR.
- WALBRIDGE ELEM. COMMUNITY ED.
- WOERNER ELEM.
- WASHINGTON MONTESSORI
- WILKINSON EARLY CHILDHOOD CTR.
- WOODWARD ELEM.
- LIFT FOR LIFE ACADEMY HIGH SCH
- LIFT FOR LIFE ACADEMY
- LIFT FOR LIFE ACADEMY ELEM.
- ST. LOUIS CHARTER SCH.
- PREMIER CHARTER SCHOOL
- CONFLUENCE PREPARATORY ACADEMY
- GRAND CENTER ARTS ACADEMY HIGH
- GRAND CENTER ARTS ACAD MIDDLE
- OLD NORTH
- OLD NORTH ACADEMY
- WALNUT PARK
- ASPIRE ACADEMY
- SOUTH CITY
- CITY GARDEN MONTESSORI CHARTER
- CITY GARDEN MONTESSORI SCHOOL
- 4209 FOLSOM
- THE FRENCH SCHOOL
- ST.LOUIS LANG IMMERSION PAPIN
- THE SPANISH SCHOOL
- ST LOUIS LANG IMMERSION MARINE
- ST LOUIS LANG IMMERSION SCHOOL
- THE CHINESE SCHOOL
- THE INTERNATIONAL SCHOOL
- NORTH SIDE COMMUNITY SCHOOL
- north side community school
- NORTH SIDE COMMUNITY-GRAND CTR
- KIPP ST. LOUIS HIGH
- KIPP INSPIRE ACADEMY
- KIPP VICTORY ACADEMY
- KIPP WISDOM ACADEMY
- KIPP TRIUMPH ACADEMY
- KIPP WONDER ACADEMY

- GATEWAY SCIENCE ACAD/MID/HIGH
- GATEWAY SCIENCE ACADEMY HIGH
- GATEWAY SCIENCE ACADEMY MIDDLE
- GATEWAY SCIENCE ACAD/ST LOUIS
- GATEWAY SCIENCE ACAD-SOUTH ELE
- EAGLE COLLEGE PREP ENDEAVOR
- EAGLE Tower Grove South
- EAGLE COLLEGE PREP-TOWER GROVE
- EAGLE TOWER GROVE SOUTH
- EAGLE COLLEGE PREP-FOX PARK
- EAGLE FOX PARK
- EAGLE TOWER GROVE EAST
- EAGLE GRAVOIS PARK
- LAFAYETTE PREPARATORY ACADEMY
- Hawthorn High School
- HAWTHORN LEADERSHIP SCHL GIRLS
- HAWTHORN MIDDLE
- THE BIOME
- LA SALLE CHARTER SCHOOL
- THE ARCH COMMUNITY SCHOOL
- KAIROS ACADEMIES
- THE SOULARD SCHOOL
- ATLAS ELEMENTARY

#### St. Louis County

#### Districts

- HAZELWOOD
- FERGUSON-FLORISSANT R-II
- PATTONVILLE R-III
- ROCKWOOD R-VI
- KIRKWOOD R-VII
- LINDBERGH SCHOOLS
- MEHLVILLE R-IX
- PARKWAY C-2
- AFFTON 101
- BAYLESS
- BRENTWOOD
- CLAYTON
- HANCOCK PLACE
- JENNINGS
- LADUE
- MAPLEWOOD-RICHMOND HEIGHTS
- NORMANDY
- NORMANDY SCHOOLS COLLABORATIVE
- RITENOUR
- RIVERVIEW GARDENS
- UNIVERSITY CITY
- VALLEY PARK
- WEBSTER GROVES
- SPECL. SCH. DST. ST. LOUIS CO.

- HAZELWOOD CENTRAL HIGH
- HAZELWOOD EAST HIGH
- HAZELWOOD WEST HIGH
- NORTHWEST MIDDLE
- CENTRAL MIDDLE
- EAST MIDDLE
- NORTH MIDDLE
- WEST MIDDLE
- SOUTHEAST MIDDLE
- KEEVEN ELEM.
- BARRINGTON ELEM.
- BROWN ELEM.
- LAWSON ELEM.
- COLD WATER ELEM.
- GARRETT ELEM.
- GRANNEMANN ELEM.
- JURY ELEM.
- JAMESTOWN ELEM.
- LARIMORE ELEM.
- LUSHER ELEM.
- MCCURDY ELEM.
- MCNAIR ELEM.
- RUSSELL ELEM.
- TOWNSEND ELEM.
- TWILLMAN ELEM.
- WALKER ELEM.
- JANA ELEM.
- ARMSTRONG ELEM.
- ARROWPOINT ELEM.
- MCCLUER HIGH
- MCCLUER SOUTH-BERKELEY HIGH
- STEAM ACADEMY AT MSB HIGH SCHO
- MCCLUER NORTH HIGH
- THE INNOVATION SCHOOL AT CV
- BERKELEY MIDDLE
- STEAM ACADEMY MIDDLE SCHOOL
- CROSS KEYS MIDDLE
- FERGUSON MIDDLE
- AIRPORT ELEM.
- BERMUDA ELEM.
- BERMUDA ELEMENTARY
- BERKELEY ELEMENTARY SCHOOL
- CENTRAL ELEM.
- CENTRAL ELEMENTARY
- COMBS ELEM.
- COMBS ELEMENTARY
- COMMONS LANE ELEM.
- COMMONS LANE ELEMENTARY
- COOL VALLEY ELEM.
- DUCHESNE ELEM.
- DUCHESNE ELEMENTARY
- GRIFFITH ELEM.

- GRIFFITH ELEMENTARY
- HALLS FERRY ELEM.
- HALLS FERRY ELEMENTARY
- HOLMAN ELEM.
- HOLMAN ELEMENTARY
- LEE HAMILTON ELEM.
- LEE HAMILTON ELEMENTARY
- JOHNSON WABASH ELEM.
- JOHNSON WABASH 6TH GRADE CTR
- PARKER ROAD ELEM.
- PARKER ROAD ELEMENTARY
- ROBINWOOD ELEM.
- ROBINWOOD ELEMENTARY
- VOGT ELEM.
- WALNUT GROVE ELEM.
- WEDGWOOD ELEM.
- WEDGWOOD 6TH GRADE CENTER
- PATTONVILLE SR. HIGH
- HOLMAN MIDDLE
- PATTONVILLE HEIGHTS MIDDLE
- BRIAR CREST ELEM.
- BRIDGEWAY ELEM.
- PARKWOOD ELEM.
- ROBERT DRUMMOND ELEM.
- TRADITIONAL SCH.
- ROSE ACRES ELEM.
- WILLOW BROOK ELEM.
- EUREKA SR. HIGH
- LAFAYETTE SR. HIGH
- MARQUETTE SR. HIGH
- ROCKWOOD SUMMIT SR. HIGH
- ROCKWOOD VALLEY MIDDLE
- CRESTVIEW MIDDLE
- LASALLE SPRINGS MIDDLE
- WILDWOOD MIDDLE
- ROCKWOOD SOUTH MIDDLE
- MORGAN SELVIDGE MIDDLE
- SELVIDGE MIDDLE
- BALLWIN ELEM.
- BOWLES ELEM.
- CHESTERFIELD ELEM.
- ELLISVILLE ELEM.
- RIDGE MEADOWS ELEM.
- EUREKA ELEM.
- GREEN PINES ELEM.
- GEGGIE ELEM.
- KELLISON ELEM.
- POND ELEM.
- STANTON ELEM.
- WESTRIDGE ELEM.
- BABLER ELEM.
- KEHRS MILL ELEM.
- UTHOFF VALLEY ELEM.
- WOERTHER ELEM.

- WILD HORSE ELEM.
- BLEVINS ELEM.
- FAIRWAY ELEM.
- KIRKWOOD SR. HIGH
- NIPHER MIDDLE
- NORTH KIRKWOOD MIDDLE
- W. W. KEYSOR ELEM.
- NORTH GLENDALE ELEM.
- GEORGE R. ROBINSON ELEM.
- F. P. TILLMAN ELEM.
- WESTCHESTER ELEM.
- LINDBERGH SR. HIGH
- ROBERT H. SPERRENG MIDDLE
- TRUMAN MIDDLE SCHOOL
- CRESTWOOD ELEM.
- DRESSEL ELEMENTARY SCHOOL
- KENNERLY ELEM.
- LONG ELEM.
- SAPPINGTON ELEM.
- TRUMAN ELEM.
- CONCORD ELEM. SCHOOL
- MEHLVILLE HIGH SCHOOL
- OAKVILLE SR. HIGH
- MARGARET BUERKLE MIDDLE
- OAKVILLE MIDDLE
- WASHINGTON MIDDLE
- BERNARD MIDDLE
- BEASLEY ELEM.
- BIERBAUM ELEM.
- BLADES ELEM.
- FORDER ELEM.
- HAGEMANN ELEM.
- OAKVILLE ELEM.
- POINT ELEM.
- ROGERS ELEM.
- TRAUTWEIN ELEM.
- MOSAIC ELEMENTARY
- WOHLWEND ELEM.
- CENTRAL HIGH
- NORTH HIGH
- WEST HIGH
- FERN RIDGE HIGH
- SOUTH HIGH
- SOUTHWEST MIDDLE
- NORTHEAST MIDDLE
- SOUTH MIDDLE
- MCKELVEY PRIMARY
- BARRETTS ELEM.
- BELLERIVE ELEM.
- CARMAN TRAILS ELEM.
- CLAYMONT ELEM.
- CRAIG ELEM.
- GREEN TRAILS ELEM.
- HANNA WOODS ELEM.

- HENRY ELEM.
- HIGHCROFT RIDGE ELEM.
- MASON RIDGE ELEM.
- MCKELVEY ELEM.
- MCKELVEY INTERMEDIATE
- OAK BROOK ELEM.
- PIERREMONT ELEM.
- RIVER BEND ELEM.
- ROSS ELEM.
- SORRENTO SPRINGS ELEM.
- SHENANDOAH VALLEY ELEM.
- WREN HOLLOW ELEM.
- AFFTON HIGH
- ROGERS MIDDLE
- MESNIER PRIMARY SCH.
- GOTSCH INTERMEDIATE SCH.
- BAYLESS SR. HIGH
- BAYLESS SENIOR HIGH
- BAYLESS JR. HIGH
- BAYLESS MIDDLE SCHOOL
- BAYLESS JUNIOR HIGH SCHOOL
- BAYLESS JUNIOR HIGH
- BAYLESS ELEM.
- BAYLESS ELEMENTARY
- BAYLESS INTERMEDIATE
- BRENTWOOD HIGH
- BRENTWOOD MIDDLE
- MARK TWAIN ELEM.
- MCGRATH ELEM.
- CLAYTON HIGH
- WYDOWN MIDDLE
- RALPH M. CAPTAIN ELEM.
- GLENRIDGE ELEM.
- MERAMEC ELEM.
- HANCOCK SR. HIGH
- HANCOCK PLACE MIDDLE
- HANCOCK PLACE ELEM.
- JENNINGS HIGH
- JENNINGS JR. HIGH
- ROSE JOHNSON JENNINGS JR. HIGH
- FAIRVIEW PRIMARY
- FAIRVIEW INTERMEDIATE
- NORTHVIEW ELEM.
- GARY GORE ELEM.
- WOODLAND ELEM.
- KENNETH C. HANRAHAN ELEM.
- LADUE HORTON WATKINS HIGH
- LADUE MIDDLE
- LADUE FIFTH GRADE CENTER
- CONWAY ELEM.
- CONWAY ELEMENTARY
- REED ELEM.
- REED ELEMENTARY
- OLD BONHOMME ELEM.

- OLD BONHOMME ELEMENTARY
- SPOEDE ELEM.
- SPOEDE ELEMENTARY
- MAPLEWOOD-RICHMOND HGTS. HIGH
- MRH MIDDLE
- MRH ELEM.
- MRH ELEMENTARY
- M-RH EARLY CHILDHOOD CTR.
- MRH EARLY CHILDHOOD CENTER
- NORMANDY HIGH
- NORMANDY TECH. SCH.
- NORMANDY MIDDLE
- 7th and 8th Grade Center
- BARACK OBAMA ELEMENTARY SCHOOL
- BEL-NOR ELEM.
- BEL-RIDGE ELEM.
- GARFIELD ELEM.
- BEL-NOR
- JEFFERSON ELEM.
- LUCAS CROSSING ELEM. COMPLEX
- PINE LAWN ELEM.
- WASHINGTON ELEM.
- EARLY CHILD./KDG. COMPLEX
- NORMANDY KINDERGARTEN CENTER
- NORMANDY EARLY LEARNING CENTER
- RITENOUR SR. HIGH
- HOECH MIDDLE
- RITENOUR MIDDLE
- BUDER ELEM.
- IVELAND ELEM.
- KRATZ ELEM.
- MARION ELEM.
- MARVIN ELEM.
- WYLAND ELEM.
- RIVERVIEW GARDENS SR. HIGH
- R. G. CENTRAL MIDDLE
- DANFORTH ELEM.
- WESTVIEW MIDDLE
- GIBSON ELEM.
- GLASGOW ELEM.
- HIGHLAND ELEM.
- LEMASTERS ELEM.
- LEWIS AND CLARK ELEM.
- MEADOWS ELEM.
- KOCH ELEM.
- MOLINE ELEM.
- UNIVERSITY CITY SR. HIGH
- BRITTANY WOODS
- BARBARA JORDAN ELEM.
- DELMAR HARVARD ELEM.
- FLYNN PARK ELEM.
- JACKSON PARK ELEM.
- NATHANIEL HAWTHORNE ELEM.
- PERSHING ELEM.

- VALLEY PARK SR. HIGH
- VALLEY PARK MIDDLE
- VALLEY PARK ELEM.
- WEBSTER GROVES HIGH
- HIXSON MIDDLE
- AVERY ELEM.
- BRISTOL ELEM.
- CLARK ELEM.
- EDGAR ROAD ELEM.
- HUDSON ELEM.
- W. G. COMPUTER SCHOOL ELEM.
- DR. HENRY GIVENS JR. ELEM.
- STEGER SIXTH GRADE CTR.
- HIRAM NEUWOEHNER
- SOUTHVIEW HIGH
- NORTHVIEW
- NORTH TECHNICAL
- SOUTH TECHNICAL
- ACKERMAN SCH.
- ACKERMAN
- BRIDGES PROGRAM
- LITZSINGER
- SOUTHVIEW

### St. Charles County

#### Districts

- FT. ZUMWALT R-II
- FRANCIS HOWELL R-III
- WENTZVILLE R-IV
- ST. CHARLES R-VI
- ORCHARD FARM R-V

- FT. ZUMWALT HOPE HIGH
- FT. ZUMWALT NORTH HIGH
- FT. ZUMWALT SOUTH HIGH
- FT. ZUMWALT EAST HIGH
- FT. ZUMWALT WEST HIGH
- FT. ZUMWALT NORTH MIDDLE
- DR. BERNARD J. DUBRAY MIDDLE
- FT. ZUMWALT SOUTH MIDDLE
- FT. ZUWMALT WEST MIDDLE
- FOREST PARK ELEM.
- LEWIS & CLARK ELEM.
- JOSEPH L. MUDD ELEM.
- MOUNT HOPE ELEM.
- ST. PETERS ELEM.
- PROGRESS SOUTH ELEM.
- HAWTHORN ELEM.
- DARDENNE ELEM.

- TWIN CHIMNEYS ELEM.
- ROCK CREEK ELEM.
- MID RIVERS ELEM.
- PHEASANT POINT ELEM.
- WESTHOFF ELEM.
- EMGE ELEM.
- OSTMANN ELEM.
- FLINT HILL ELEMENTARY
- FRANCIS HOWELL HIGH
- FRANCIS HOWELL NORTH HIGH
- FRANCIS HOWELL CENTRAL HIGH
- BARNWELL MIDDLE
- HOLLENBECK MIDDLE
- FRANCIS HOWELL MIDDLE
- SAEGER MIDDLE
- BRYAN MIDDLE
- BECKY-DAVID ELEM.
- CASTLIO ELEM.
- CENTRAL ELEM.
- DANIEL BOONE ELEM.
- FAIRMOUNT ELEM.
- HENDERSON ELEM.
- HARVEST RIDGE ELEM.
- JOHN WELDON ELEM.
- INDEPENDENCE ELEM.
- WARREN ELEM.
- EMIL E. HOLT SR. HIGH
- TIMBERLAND HIGH
- LIBERTY HIGH SCHOOL
- NORTH POINT HIGH SCHOOL
- WENTZVILLE MIDDLE
- WENTZVILLE SOUTH MIDDLE
- FRONTIER MIDDLE
- HERITAGE PRIMARY
- HERITAGE INTERMEDIATE
- DUELLO ELEM.
- BOONE TRAIL ELEM.
- CROSSROADS ELEM.
- GREEN TREE ELEM.
- PRAIRIE VIEW ELEM.
- STONE CREEK ELEMENTARY
- WABASH ELEMENTARY
- PEINE RIDGE ELEM.
- DISCOVERY RIDGE ELEMENTARY
- LAKEVIEW ELEMENTARY
- JOURNEY ELEMENTARY
- ST. CHARLES HIGH
- ST. CHARLES WEST HIGH
- HARDIN MIDDLE
- JEFFERSON MIDDLE
- JEFFERSON INTERMEDIATE SCHOOL
- BLACKHURST ELEMENTARY
- COVERDELL ELEM.
- HARRIS ELEM.

- LINCOLN ELEM.
- MONROE ELEM.
- GEORGE M. NULL ELEM.
- ORCHARD FARM SR. HIGH
- Orchard Farm High School
- ORCHARD FARM MIDDLE
- Orchard Farm Middle School
- ORCHARD FARM ELEM.
- ORCHARD FARM ELEMENTARY
- Orchard Farm Elementary
- DISCOVERY ELEMENTARY
- Discovery Elementary

## Franklin County

#### Districts

- FRANKLIN CO. R-II
- MERAMEC VALLEY R-III
- UNION R-XI
- LONEDELL R-XIV
- LONEDELL R-14
- SPRING BLUFF R-XV
- STRAIN-JAPAN R-XVI
- ST. CLAIR R-XIII
- SULLIVAN
- NEW HAVEN
- WASHINGTON

- FRANKLIN CO. ELEM.
- PACIFIC HIGH
- MERAMEC VALLEY MIDDLE
- PACIFIC INTERMEDIATE
- RIVERBEND SCH.
- COLEMAN ELEM.
- NIKE ELEM.
- ZITZMAN ELEM.
- ROBERTSVILLE ELEM.
- TRUMAN ELEM.
- UNION HIGH
- UNION MIDDLE
- CLARK-VITT ELEM.
- BEAUFORT ELEM.
- PRAIRIE DELL ELEMENTARY
- CENTRAL ELEM.
- LONEDELL ELEM.
- SPRING BLUFF ELEM.
- STRAIN-JAPAN ELEM.
- ST. CLAIR HIGH
- ST. CLAIR JR. HIGH
- ST. CLAIR ELEM.

- EDGAR MURRAY ELEM.
- SULLIVAN SR. HIGH
- SULLIVAN MIDDLE
- SULLIVAN ELEM.
- SULLIVAN PRIMARY
- NEW HAVEN HIGH
- NEW HAVEN MIDDLE
- NEW HAVEN ELEM.
- WASHINGTON HIGH
- Washington High School
- WASHINGTON MIDDLE
- Washington Middle
- AUGUSTA ELEM.
- Augusta Elementary
- CAMPBELLTON ELEM.
- Campbellton Elementary
- CLEARVIEW ELEM.
- Clearview Elementary
- FIFTH STREET ELEM.
- LABADIE ELEM.
- Labadie Elementary
- MARTHASVILLE ELEM.
- Marthasville Elementary
- SOUTH POINT ELEM.
- South Point Elementary
- WASHINGTON WEST ELEM.
- Washington West Elementary

#### Jefferson County

#### Districts

- NORTHWEST R-I
- GRANDVIEW R-II
- HILLSBORO R-III
- DUNKLIN R-V
- FESTUS R-VI
- JEFFERSON CO. R-VII
- SUNRISE R-IX
- WINDSOR C-1
- FOX C-6
- CRYSTAL CITY 47
- DESOTO 73

- NORTHWEST HIGH
- NORTHWEST VALLEY SCH.
- WOOD RIDGE MIDDLE SCHOOL
- WOODRIDGE MIDDLE SCHOOL
- CEDAR SPRINGS ELEM.
- HOUSE SPRINGS ELEM.
- HIGH RIDGE ELEM.

- MAPLE GROVE ELEM.
- MURPHY ELEM.
- BRENNAN WOODS ELEM.
- NORTH JEFFERSON INTERMEDIATE
- CEDAR HILL INTERMEDIATE
- HOUSE SPRINGS INTERMEDIATE
- GRANDVIEW HIGH
- GRANDVIEW MIDDLE
- GRANDVIEW ELEM.
- HILLSBORO HIGH
- HILLSBORO JR. HIGH
- HILLSBORO ELEM.
- HILLSBORO MIDDLE ELEM.
- HILLSBORO PRIMARY
- HERCULANEUM HIGH
- SENN-THOMAS MIDDLE
- PEVELY ELEM.
- FESTUS SR. HIGH
- FESTUS MIDDLE
- FESTUS ELEM.
- FESTUS INTERMEDIATE
- JEFFERSON HIGH SCHOOL
- DANBY-RUSH TOWER MIDDLE
- PLATTIN PRIMARY
- TELEGRAPH INTERMEDIATE
- SUNRISE ELEM.
- WINDSOR HIGH
- WINDSOR MIDDLE
- WINDSOR INTERMEDIATE
- WINDSOR ELEM.
- JAMES E. FREER ELEM.
- FOX SR. HIGH
- SECKMAN SR. HIGH
- FOX MIDDLE
- RIDGEWOOD MIDDLE
- SECKMAN MIDDLE
- ANTONIA MIDDLE SCHOOL
- ANTONIA ELEM.
- FOX ELEM.
- CLYDE HAMRICK ELEM.
- GEORGE GUFFEY ELEM.
- LONE DELL ELEM.
- MERAMEC HEIGHTS ELEM.
- RAYMOND & NANCY HODGE ELEM.
- ROCKPORT HEIGHTS ELEM.
- SECKMAN ELEM.
- SHERWOOD ELEM.
- RICHARD SIMPSON ELEM.
- CRYSTAL CITY HIGH
- CRYSTAL CITY ELEM.
- DESOTO SR. HIGH
- DESOTO JR. HIGH
- ATHENA ELEM.
- VINELAND ELEM.

## Kansas City

#### Districts

- KANSAS CITY 33
- UNIVERSITY ACADEMY
- ALTA VISTA CHARTER SCH.
- GUADALUPE CENTERS SCHOOLS
- HOGAN PREPARATORY ACADEMY
- GENESIS SCHOOL INC.
- ALLEN VILLAGE
- LEE A. TOLBERT COM. ACADEMY
- DELLA LAMB ELEM.
- KC INTERNATIONAL ACADEMY
- GORDON PARKS ELEM.
- ACADEMIE LAFAYETTE
- SCUOLA VITA NUOVA
- BROOKSIDE CHARTER SCH.
- KIPP: ENDEAVOR ACADEMY
- FRONTIER SCHOOL OF INNOVATION
- FRONTIER SCHOOLS
- DELASALLE CHARTER SCHOOL
- EWING MARION KAUFFMAN SCHOOL
- HOPE LEADERSHIP ACADEMY
- CROSSROADS CHARTER SCHOOLS
- CROSSROADS ACAD OF KANSAS CITY
- ACADEMY FOR INTEGRATED ARTS
- CITIZENS OF THE WORLD CHARTER
- KANSAS CITY GIRLS PREP ACADEMY

- CR ANDERSON ALT HS AT FAIRVIEW
- CENTRAL HIGH
- CENTRAL ACADEMY OF EXCELLENCE
- CENTRAL HIGH SCHOOL
- LINCOLN COLLEGE PREP.
- NORTHEAST HIGH
- NORTHEAST HIGH SCHOOL
- PASEO ACAD. OF PERFORMING ARTS
- SOUTHEAST HS AT MANUAL
- EAST HIGH SCHOOL
- WESTPORT HIGH
- ACE COLLEGIUM 7-11 AT SE
- ACE COLLEGIUM AT SE 7-12
- AFRICAN CENTERED COLL PREP ACA
- AFRICAN CENT COLLEGE PREP ACAD
- SOUTHEAST HIGH SCHOOL
- LINCOLN COLLEGE ACADEMY MIDDLE
- ACE COLLEGIUM 6 AT SOUTHEAST
- ACE MIDDLE SCHOOL
- K C MIDDLE SCHOOL OF THE ARTS
- CENTRAL ACADEMY

- CENTRAL MIDDLE SCHOOL
- NORTHEAST MIDDLE SCHOOL
- SOUTHWEST EARLY COLLEGE CAMPUS
- ASKEW ELEM.
- ATTUCKS ELEM.
- HALE COOK ELEMENTARY
- GEO. WASHINGTON CARVER ELEM.
- TRAILWOODS ELEM.
- TRAILWOODS ELEMENTARY
- ROGERS ELEMENTARY
- FOREIGN LANGUAGE ACADEMY
- FAXON MONTESSORI
- C. A. FRANKLIN ELEM.
- FAXON ELEMENTARY
- GARFIELD ELEM.
- GARFIELD ELEMENTARY
- GLADSTONE ELEM.
- GLADSTONE ELEMENTARY
- JOHN T. HARTMAN ELEM.
- JOHN T. HARTMAN ELEMENTARY
- JAMES ELEM.
- JAMES ELEMENTARY
- M. L. KING ELEMENTARY
- WM. A. KNOTTS ELEM.
- SANFORD B. LADD ELEM.
- GEORGE B. LONGAN FRENCH MAGNET
- LONGFELLOW ELEM.
- LONGFELLOW ELEMENTARY
- MCCOY ELEM.
- GEORGE MELCHER ELEM.
- GEORGE MELCHER ELEMENTARY
- MILTON MOORE ELEM.
- NORTHEAST ELEMENTARY
- WENDELL PHILLIPS ELEM.
- WENDELL PHILLIPS ELEMENTARY
- PINKERTON ELEM.
- PITCHER ELEM.
- PITCHER ELEMENTARY
- RICHARDSON ELEM.
- WEST ROCK CREEK ELEM.
- SATCHEL PAIGE ELEM.
- B. BANNEKER ELEM.
- B. BANNEKER ELEMENTARY
- HOLLIDAY MONTESSORI
- SWINNEY ELEMENTARY
- CARVER DUAL LANGUAGE SCHOOL
- TROOST ELEM.
- TROOST ELEMENTARY
- PRIMITIVO GARCIA ELEM.
- PRIMITIVO GARCIA ELEMENTARY
- MARY HARMON WEEKS ELEM.
- PHILLIS WHEATLEY ELEM.
- PHILLIS WHEATLEY ELEMENTARY
- ACE COLLEGIUM PK-5 AT SE

- AC PREP ELEMENTARY
- WHITTIER ELEM.
- WHITTIER ELEMENTARY
- WOODLAND ELEM.
- BORDER STAR MONTESSORI
- MERCY HOSPITAL
- R. J. DELANO
- CONTRACT
- KANSAS CITY NEIGHBORHOOD ACAD
- UNIVERSITY ACADEMY-UPPER
- UNIVERSITY ACADEMY-MIDDLE
- UNIVERSITY ACADEMY-LOWER
- ALTA VISTA CHARTER SCH.
- ALTA VISTA CHARTER SCHOOL
- GUADALUPE CENTERS HIGH SCHOOL
- ALTA VISTA MIDDLE SCHOOL
- GUADALUPE CENTERS MIDDLE
- ALTA VISTA ELEMENTARY SCHOOL
- GUADALUPE CENTERS ELEMENTARY
- HOGAN PREPARATORY ACADEMY
- HOGAN PREPARATORY ACAD MIDDLE
- HOGAN PREPARATORY ACADEMY ELEM
- GENESIS SCHOOL INC.
- GENESIS PROMISE ACAD-UPPER LV
- GENESIS PROMISE ACAD-LOWER LV
- ALLEN VILLAGE HIGH SCHOOL
- ALLEN VILLAGE JUNIOR
- ALLEN VILLAGE PRIMARY
- ALLEN VILLAGE SCHOOL
- ALLEN VILLAGE ELEMENTARY
- TOLBERT PREPARATORY ACADEMY
- LEE A. TOLBERT COM. ACADEMY
- DELLA LAMB ELEM.
- DELLA LAMB @ WALLACE
- KC INTERNATIONAL-WALLACE
- DELLA LAMB @ WOODLAND
- GORDON PARKS ELEM.
- ACADEMIE LAFAYETTE ARMOUR
- Academie Lafayette Armour IMS
- ACADEMIE LAFAYETTE ARMOUR IHS
- ACADEMIE LAFAYETTE
- ACADEMIE LAFAYETTE-OAK
- Academie Lafayette Oak
- Academie Lafayette Oak Elem
- ACADEMIE LAFAYETTE-CHERRY
- ACADEMIE LAFAYETTE CHERRY ELEM
- SCUOLA VITA NUOVA CHARTER
- BROOKSIDE FRONTIER MATH/SCI.
- BROOKSIDE CHARTER MIDDLE SCHL
- BROOKSIDE CHARTER SCH.
- BROOKSIDE CHARTER ELEMENTARY
- KIPP KC LEGACY HIGH SCHOOL
- KIPP: ENDEAVOR ACADEMY
- KIPP ENDEAVOR ACADEMY

- FRONTIER SCHL OF EXCELLENCE-U
- FRONTIER STEM HIGH SCHOOL
- FRONTIER SCHL OF INNOVATION-M
- FRONTIER SCHL OF EXCELLENCE-M
- FRONTIER SCHOOL OF INNOVATION
- DELASALLE CHARTER SCHOOL
- DeLaSalle Charter High School
- EWING MARION KAUFFMAN HIGH
- EWING MARION KAUFFMAN SCHOOL
- EWING MARION KAUFFMAN MIDDLE
- Ewing Marion Kauffman Middle
- HOPE LEADERSHIP ACADEMY
- CROSSROADS HIGH SCHOOL
- CROSSROADS PREPARATORY ACADEMY
- QUALITY HILL ACADEMY
- CROSSROADS QUALITY HILL
- CROSSROADS ACAD OF KANSAS CITY
- CROSSROADS CENTRAL STREET
- ACADEMY FOR INTEGRATED ARTS
- MIDDLE SCHOOL CAMPUS
- CITIZENS OF THE WORLD CHARTER
- PRIMARY GRADES CAMPUS
- KANSAS CITY GIRLS PREP ACADEMY

#### Springfield

#### Districts

• SPRINGFIELD R-XII

- CENTRAL HIGH
- GLENDALE HIGH
- HILLCREST HIGH
- KICKAPOO HIGH
- PARKVIEW HIGH
- CARVER MIDDLE
- CHEROKEE MIDDLE
- HICKORY HILLS MIDDLE
- JARRETT MIDDLE
- PERSHING MIDDLE
- PIPKIN MIDDLE
- PLEASANT VIEW MIDDLE
- REED MIDDLE
- STUDY MIDDLE
- WESTPORT MIDDLE SCHOOL
- BINGHAM ELEM.
- BISSETT ELEM.
- BOWERMAN ELEM.
- BOYD ELEM.
- CAMPBELL ELEM.
- COWDEN ELEM.

- DAVID HARRISON ELEMENTARY
- DELAWARE ELEM.
- FIELD ELEM.
- FREMONT ELEM.
- GRAY ELEM.
- HICKORY HILLS ELEM.
- HOLLAND ELEM.
- HORACE MANN ELEM.
- JEFFRIES ELEM.
- WALT DISNEY ELEM.
- MARK TWAIN ELEM.
- MCBRIDE ELEM.
- MCGREGOR ELEM.
- PERSHING ELEM.
- PITTMAN ELEM.
- PLEASANT VIEW ELEM.
- PORTLAND ELEM.
- ROBBERSON ELEM.
- ROUNTREE ELEM.
- SEQUIOTA ELEM.
- SHERWOOD ELEM.
- SUNSHINE ELEM.
- TRUMAN ELEM.
- WATKINS ELEM.
- WEAVER ELEM.
- WELLER ELEM.
- WESTPORT ELEM.
- WILDER ELEM.
- WILLIAMS ELEM.
- WILSON'S CREEK 5-6 INTER. CTR.
- YORK ELEM.

#### Columbia

#### Districts

• COLUMBIA 93

- FREDERICK DOUGLASS HIGH
- COLUMBIA-HICKMAN HIGH
- DAVID H. HICKMAN HIGH
- MURIEL W. BATTLE HIGH SCHOOL
- ROCK BRIDGE SR. HIGH
- JEFFERSON JR. HIGH
- JEFFERSON MIDDLE SCHOOL
- OAKLAND JR. HIGH
- OAKLAND MIDDLE SCHOOL
- WEST JR. HIGH
- WEST MIDDLE SCHOOL
- ANN HAWKINS GENTRY MIDDLE
- SMITHTON MIDDLE

- SMITHTON MIDDLE SCHOOL
- JOHN B. LANGE MIDDLE
- JOHN WARNER MIDDLE SCHOOL
- THOMAS BENTON ELEM.
- ALPHA HART LEWIS
- BLUE RIDGE ELEM.
- CEDAR RIDGE ELEM.
- DERBY RIDGE ELEM.
- FAIRVIEW ELEM.
- ELIOT BATTLE ELEMENTARY
- EUGENE FIELD/ALPHA HART LEWIS
- ULYSSES S. GRANT ELEM.
- MARY PAXTON KEELEY ELEM.
- ROBERT E. LEE ELEM.
- Locust St Expressive Arts Elem
- MIDWAY HEIGHTS ELEM.
- MILL CREEK ELEM.
- NEW HAVEN ELEM.
- PARKADE ELEM.
- BEULAH RALPH ELEMENTARY
- JOHN RIDGEWAY ELEM.
- ROCK BRIDGE ELEM.
- RUSSELL BLVD. ELEM.
- SHEPARD BLVD. ELEM.
- WEST BLVD. ELEM.
- TWO MILE PRAIRIE ELEM.
- CENTER FOR GIFTED EDUCATION
- Center for Gifted Education